H5A MODULAR CAMERA



The Avigilon H5A Modular Camera is designed for areas with limited space or require a discreet and unobtrusive monitoring solution, such as ATMs, police interview rooms, retail checkout counters, building entrances or casino gaming tables. The camera's adjustable imager modules can easily be positioned in different orientations to help capture the most optimal view of people or scenes of interest for investigations. It comes equipped with Next-Generation Video Analytics for enhanced object detection and classification, Unusual Activity Detection, and supports Facial Recognition and Avigilon Appearance Search technologies to expedite response times for critical events.



FEATURES

	1
	١.
ン	
	L

NEXT-GENERATION VIDEO ANALYTICS

Detects more objects with expanded object classifications and greater accuracy for faster responses, even in crowded scenes.

HDSM
≯ ₩k
SMARTCODEC

H.264 AND H.265 WITH HDSM SMARTCODEC[™] TECHNOLOGY

Optimizes compression levels for regions in a scene to help maximize bandwidth savings and keep internet connectivity costs down.



FIPS 140-2 COMPLIANT²

Brings increased data security with FIPS-compliant cryptography enabled on cameras.



ONVIF® COMPLIANT

ONVIF Profile S, T and G compliance allows easy integration with existing ONVIF infrastructures.



WIDE DYNAMIC RANGE

Captures high-quality image details in scenes with strong backlight.

ONVIF is a trademark of Onvif, Inc.



FLEXIBLE INSTALLATION

Detachable cables with multiple length options are available to help reduce installation times and enable flexible positioning of the imager modules for ideal scene coverage.

DUST & WATER RESISTANCE¹

IP66 rating for resistance from dust and water.



SMALL & DISCREET FORM FACTORS

Lightweight form factors allow for easy instillation in practically any environment, including tight spaces and discreet applications, such as behind false walls or ceilings.



CUSTOMIZABLE DESIGN

Modular design offers the ability to mix and match different resolutions and/or form factors to suit site coverage needs.

¹Available on Micro Bullet Imager Module only.

² Optional purchase of FIPS Level 1 camera license or CRYPTR microSD hardware-based encryption and key management for FIPS Level 3 support and certification.



MOTOROLA SOLUTIONS

Preliminary Specifications - Subject to Change

SPECIFICATIONS - MAIN UNIT

IMAGE CONTROL AND PERFORMANCE			
Image Compression	Method	H.264 HDSM SmartCodec, H.265 HDSM SmartCodec, Motion JPEG	
Bandwidth Managen	rent	HDSM SmartCodec technology; Idle scene mode	
Streaming		Multi-stream H.264, Multi-stream H.265, Motion JPEG	
Max Image Rate (Based on combined resolution of one or	High Frame Rate: (50 Hz/60 Hz)	(≤ 6 MP) 25 fps/30fps (8 MP) 25 fps/24 fps (10 MP) 20 fps/24 fps	
	Full Feature Mode: (50 Hz/60 Hz)	(≤ 5 MP) 25 fps/30 fps (6 MP) 25 fps/24 fps (8 MP) 20 fps/20 fps (10 MP) 12.5 fps/15 fps	
Dynamic Range		Up to 120 dB	
Motion Detection		Pixel motion; Selectable sensitivity and threshold. Classified object detection	
Tamper Detection		TBD	
Electronic Shutter Co	ontrol	Automatic, Manual (1/7.5 to 1/8000 sec)	
Flicker Control		60 Hz, 50 Hz	
White Balance		Automatic, Manual	
Backlight Compensation		Adjustable	
Privacy Zones		Up to 64 zones	

NETWORK	
Network	100BASE-TX
Cabling Type	CAT5E cabling
Connector	RJ-45
Security	Password protection, HTTPS encryption, digest authentication, WS authentication, user access log, 802.1x port based authentication, FIPS 140-2 L1 (with optional camera license), FIPS 140-2 L3 (with optional accessory)
Protocols	IPv4, HTTP, HTTPS, SOAP, DNS, NTP, RTSP, RTCP, RTP, TCP, UDP, IGMP, ICMP, DHCP, Zeroconf, ARP
Streaming Protocols	RTP/UDP, RTP/UDP multicast, RTP/RTSP/TCP, RTP/RTSP/HTTP/TCP, RTP/RTSP/HTTPS/TCP, HTTP
Device Management Protocols	SNMP v2c, SNMP v3

MECHANICAL		
Dimensions	Body Only	105 mm x 123 mm x 34 mm; 4.13" x 4.84" x 1.34"
(LxWxH)	Including HD BNC Connector	114 mm x 123 mm x 34 mm; 4.50" x 4.84" x 1.34"
Weight		0.517 kg (1.14 lbs)
Body		Aluminum
Housing		Stainless steel (bracket)
Finish		Black

ELECTRICAL	
Power Consumption	13 W Max
Power Source	VDC: 12 V +/-10%, 11.5 W min PoE: IEEE 802.3af Class 3 compliant
Power Connector	2-pin terminal block
RTC Battery Backup	3V manganese lithium

ENVIRONMENTAL	
Operating Temperature	-10 °C to +60 °C (14 °F to 140 °F)
Storage Temperature	-10 °C to +70 °C (14 °F to 158 °F)
Humidity	0 - 100% RH
CERTIFICATIONS	
Certifications/Directives	UL, cUL, CE, UKCA, ROHS, RCM
Safety	UL 62368-1, CSA 62368-1, IEC/EN 62368-1
Electromagnetic Emissions	FCC Part 15 Subpart B Class A, ICES-003 Class A, EN 55032 Class A, EN 61000-3-2, EN 61000-3-3

Electromagnetic Immunity EN 55035, EN 61000-6-1 SPECIFICATIONS - IMAGER

IMAGE PERFORMANCE		3.0 MP	5.0 MP	
Image Sensor		1/2.7" Progressive Scan	1/2.7" Progressive Scan	
Active Pixels (H x V)		Right Angle: 2128 x 1368 Micro Bullet: 2128 x 1536	2688 x 1944	
Imaging Area (H x V	/)	5.4 mm x 3.9 mm; 0.213 " x 0.154 "		
Max Image Rate		(50 Hz/60 Hz): 25 fps/30 fps		
Streaming Resolutions	Primary Stream:	Right Angle: 2128 x 1368; 1920 x 1080 Micro Bullet: 2128 x 1536; 1920 x 1080	2688 x 1944; 2128 x 1536; 2560 x 1440; 1920 x 1080	
	Secondary Stream:	Right Angle: 1248 x 800; 832 x 536; 672 x 432; 528 x 336; 400 x 256; 1280 x 720; 720 x 480; 640 x 360; 512 x 288; 384 x 216 Micro Bullet: 1248 x 904; 832 x 600; 672 x 480; 528 x 384; 400 x 288; 1280 x 720; 720 x 480; 640 x 360; 512 x 288; 384 x 216	1248 x 904; 832 x 600; 672 x 480; 528 x 384; 400 x 288; 1280 x 720; 720 x 480; 640 x 360; 512 x 288; 384 x 216	
Dunamia Danga	WDR Off:	Up to 82 dB		
Dynamic Range	WDR On:	Up to 120 dB		
Bandwidth Management HDSM SmartCodec technology; Idle scene mode				
3D Noise Reduction Filter		Yes		

LENS AND IR ILLUMINATION	RIGHT ANGLE	MICRO BULLET
Lens	3.7 mm fixed pinhole aperture	2.8 mm fixed
Horizontal Angle of View (HFOV)	91 °	110 °
Vertical Angle of View (VFOV)	53 °	80 °
Max Aperture	F2.5	F2.0
Control	Fixed	

IMAGE CONTROL		
Image Compression Method	H.264 HDSM SmartCodec, H.265 HDSM SmartCodec, Motion JPEG	
Streaming	Multi-stream H.264, Multi-stream H.265, Motion JPEG	
Motion Detection	Pixel motion; Selectable sensitivity and threshold. Classified object detection	
Tamper Detection	TBD	
Electronic Shutter Control	Automatic, Manual (1/7.5 to 1/8000 sec)	
Day/Night Control	Automatic, Manual	
Flicker Control	60 Hz, 50 Hz	
White Balance	Automatic, Manual	
Backlight Compensation	Adjustable	
Privacy Zones	Up to 64 zones	

Preliminary Specifications - Subject to Change

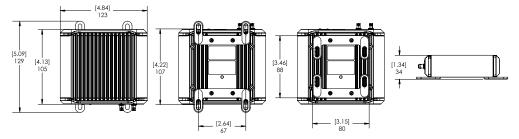
NETWORK					
Cabling Type		Coaxial cable	Coaxial cable		
Connector		HD BNC	HD BNC		
MECHANICAL		RIGHT ANGLE	MICRO BULLET		
Dimensions (LxWxH)	Imager Module Body Only	45 mm x 25 mm x 20 mm; 1.77" x 0.98" x 0.79"	42 mm x 30 mm diameter; 1.65″ x 1.18″ diameter		
	Including HD BNC Connector	54 mm x 25 mm x 20 mm; 2.13" x 0.98" x 0.79"	50 mm x 30 mm diameter; 1.97″ x 1.18″ diameter		
Weight		0.028 kg (0.06 lbs)	0.043 kg (0.09 lbs)		
Body		Aluminum			
Housing		Plastic			
Finish		Black			
ENVIRONMENTAL		RIGHT ANGLE	MICRO BULLET		
Operating Temperature		-30 °C to +60 °C (-22 °F to 140 °F)			
Storage Temperature		-10 °C to +70 °C (14 °F to 158 °F)			
Humidity		0 - 100% RH			
Environmental		N/A	IP66 Rating		

ANALYTICS SPECIFICATIONS

SUPPORTED RULE BASED VIDEO ANALYTIC EVENTS (PER IMAGER)			
Objects in Area	The event is triggered when the selected object type moves into the region of interest.		
Object Loitering	The event is triggered when the selected object type stays within the region of interest for an extended amount of time.		
Object Crossing Beam	The event is triggered when the specified number of objects have crossed the directional beam that is configured over the camera's field of view. The beam can be unidirectional or bidirectional.		
Object Appears or Enters Area	The event is triggered by each object that enters the region of interest. This event can be used to count objects.		
Object Not Present in Area	This event is triggered when no objects are present in the region of interest.		
Objects Enter Area	The event is triggered when the specified number of objects have left the region of interest.		
Objects Leave Area	The event is triggered when the specified number of objects have left the region of interest.		
Object Stops in Area	The event is triggered when an object in a region of interest stops moving for the specified threshold time.		
Direction Violated	The event is triggered when an object movies in the prohibited direction of travel.		
Tamper Detection	The event is triggered when the scene unexpectedly changes.		
SUPPORTED CLASSIFIED OBJECT	ר דעובפ		
Object Types in Outdoor Mode	Vehicle, sub-types: Car, Truck, Bicycle, Motorcycle, Bus Person		
Object Types in Indoor Mode	Person		
	Yes, when used with Avigilon Control Center™		
Teach By Example			
AVIGILON CONTROL CENTER (AC	AVIGILON CONTROL CENTER (ACC) VERSIONS SUPPORTED FEATURES		
ACC Version 6.14.12 or higher	All supported analytic events with two types of classified objects: person or vehicle. Appearance search when paired with appropriate server hardware.		
	H.265 supported.		
ACC Version 7.2 or higher	All supported analytic events with people and vehicles and all vehicle sub-types as classified objects. Appearance search when paired with appropriate server hardware.		
	H.265 supported.		

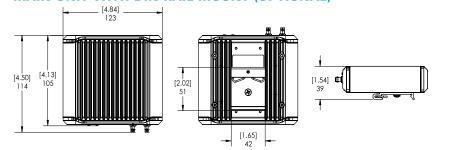
OUTLINE DIMENSIONS

MAIN UNIT WITH BRACKET



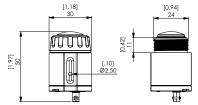
[X.X]	INCHES
Х	MM

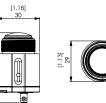
MAIN UNIT WITH DIN RAIL MOUNT (OPTIONAL)

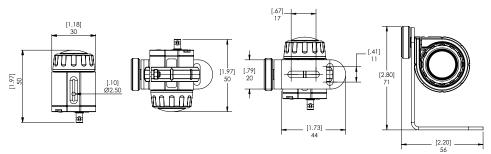


[1.97] 50

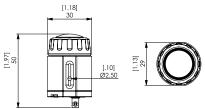
MICRO BULLET IMAGER WITH BRACKET



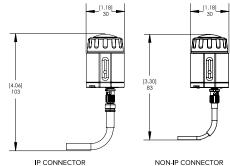




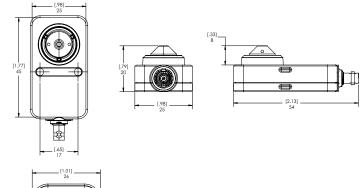
MICRO BULLET IMAGER WITH SIDE RAIL MOUNT



MICRO BULLET IMAGER WITH MIN. CABLE LENGTH

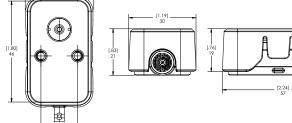


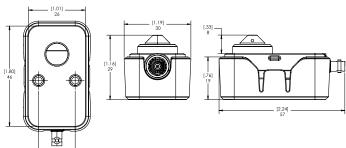
RIGHT ANGLE IMAGER WITH BRACKET



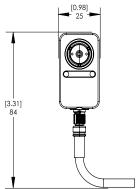
Λ

1





RIGHT ANGLE IMAGER WITH MIN. CABLE LENGTH



___ [.65] __ 17

- [.65] _

ORDERING INFORMATION

The variety of mounting options for the H5A Modular provides maximum flexibility to combine different imager modules and cable configurations.

MAIN UNIT	IMAGER MODULES	REQUIRED ACCESSORIES
	Order up to two imager modules per Main Unit, any combination of the following:	
H5A Modular Camera Main Unit (H5A-MOD-2P)		Order one cable for each imager module: • CBL2M-1001 (2 m)
	H5A Right Angle Imager (3C-H5M0D-RP4) (xC-H5M0D-MB2)	

IMAGER MODULES

With the modular design of the H5A Modular, either camera module can be connected to the H5A Modular Camera Main Unit for maximum versatility and optimal installation.

	FORM Factor	MP	WDR	ANALYTICS	LENS	IP66	HDSM SMARTCODEC	LIGHTCATCHER TECHNOLOGY
3C-H5MOD-RP4	Right Angle	3.0	\checkmark	\checkmark	3.7 mm, Fixed Pinhole		\checkmark	\checkmark
3C-H5MOD-MB2	Micro Bullet	3.0	\checkmark	\checkmark	2.8 mm, Fixed	\checkmark	\checkmark	\checkmark
5C-H5MOD-MB2	Micro Bullet	5.0	\checkmark	\checkmark	2.8 mm, Fixed	\checkmark	\checkmark	\checkmark

CAMERA MAIN UNIT

DISPLAY PART NUMBER	DESCRIPTION
H5A-M0D-2P	H5A Modular Camera Main Unit

CAMERA CABLES

DISPLAY PART NUMBER	DESCRIPTION
CBL2M-1001	2 m (6 ft) HD BNC Cable for H5A Modular Camera Imager

OPTIONAL MOUNTING ADAPTERS

DISPLAY PART NUMBER	DESCRIPTION
BRKTMD-1001	Din rail mount for H5A Modular Camera Main Unit
BRKTMD-1101	Replacement L Bracket for Micro Bullet Imager H5A Modular
BRKTMD-1021	Replacement Flat Bracket for Right Angle Imager H5A Modular
BRKTMD-1031	Replacement Trimring Bracket for Micro Bullet Imager H5A Modular

OPTIONAL LICENSES AND ACCESSORIES

DISPLAY PART NUMBER	DESCRIPTION	
CAM-FIPS	Camera license to enable FIPS Level 1 cryptographic mode on any H5A camera	
CAM-FIPS-CRYPTR-L3	MSI CRYPTR SD with camera license to enable FIPS Level 3 cryptographic mode on H5A cameras	

SUPPORT

Learn more and find additional documentation at avigilon.com or email sales@avigilon.com for specific product support.





Jan 2022 | Rev 1

© 2022, Motorola Solutions, Inc. All rights reserved. MOTOROLA, MOTO, MOTOROLA SOLUTIONS, and the Stylized M Logo are trademarks or registered trademarks of Motorola Trademark Holdings, LLC and are used under license. AVIGILON, the AVIGILON logo, AVIGILON CONTROL CENTER, ACC, HDSM SmartCodec and LIGHTCATCHER are trademarks of Avigilon Corporation. The absence of the symbols ™ and ® in proximity to each trademark in this document or at all is not a disclaimer of ownership of the related trademark. All other trademarks are the property of their respective owners.

sales@avigilon.com | avigilon.com